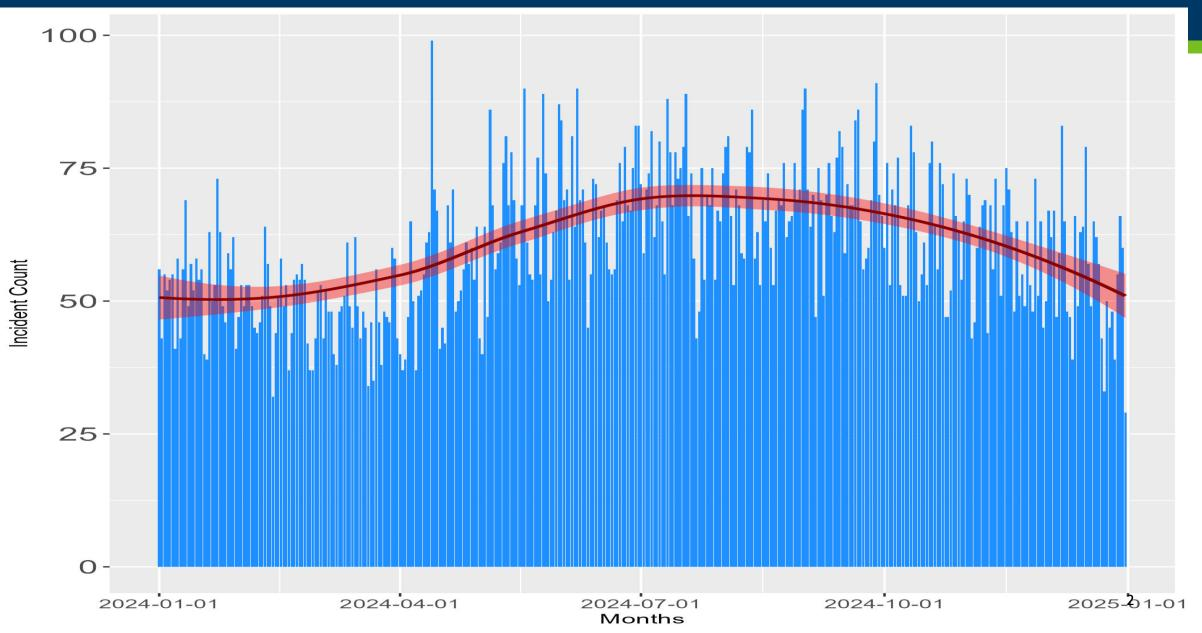
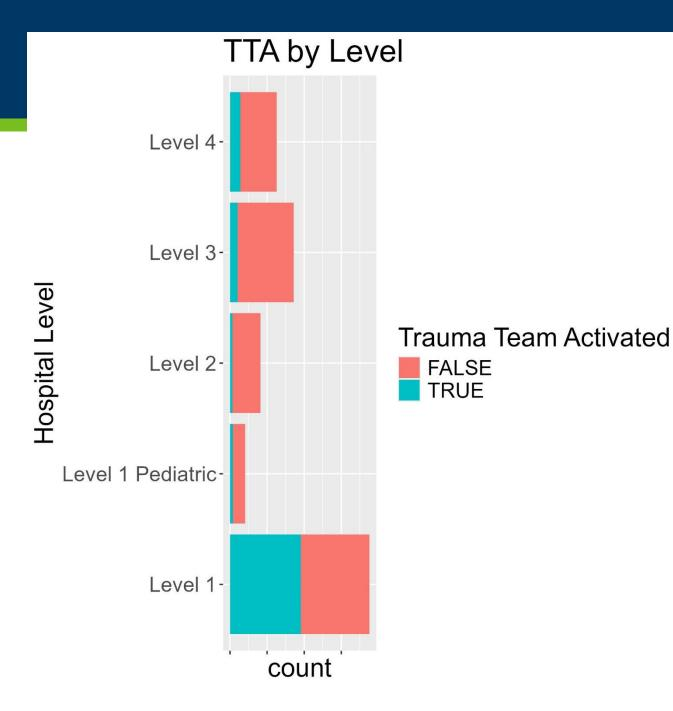


Regional Trauma Advisory Committee Data

MMRTAC May 22, 2025

Incidents by Month- 2024 Data





TTAs by Level- 2024 Data

Mortality Counts 85+ yrs-80-84 yrs-75-79 yrs-70-74 yrs-65-69 yrs-60-64 vrs-55-59 yrsdno150-54 yrs-45-49 yrs-45-49 vrs**e** 40-44 yrs-35-39 yrs-40-44 yrs-30-34 yrs-25-29 yrs-20-24 yrs-15-19 yrs-10-14 yrs-05-9 yrs-0-4 yrs-100 150 200 50 0 Incident Count

Cause Assault ATV & Snowmobile Car Fall Firearm Mechanical Motorcycle Other Recreation

Mortality by Age- 2024 Data

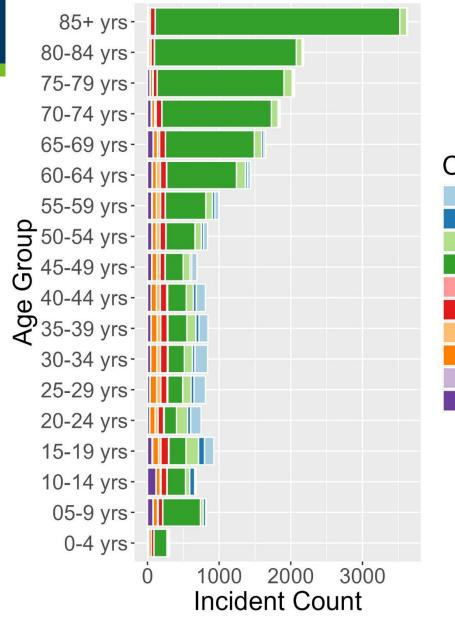
ICD 10 Codes for Cause

Assault (X92-X99,Y00-Y08) ATV & Snowmobile (V80-V89) Car (V40-V59) Fall (W00-W19) Mechanical (W20-W49) Motorcycle (V20-V29) Ped & Rec Transport (V00-V19) Firearm (W32-W34,Y22-Y24,X72-X74,X93-X95, U01.4, Y35.0) Other (Everything else in the Injury Code Section)

Mortality

Hospital_Discharge_Disposition = "Deceased/Expired" Emergency_Department_Discharge_Disposition = "Deceased/Expired"

Incident Counts





Cause by Age- 2024 Data

ICD 10 Codes for Cause

Assault (X92-X99,Y00-Y08) ATV & Snowmobile (V80-V89) Car (V40-V59) Fall (W00-W19) Mechanical (W20-W49) Motorcycle (V20-V29) Ped & Rec Transport (V00-V19) Other (Everything else in the Injury Code Section)



Thank you

Maria Flor, RN Trauma System Coordinator

maria.flor@state.mn.us

651-201-5614